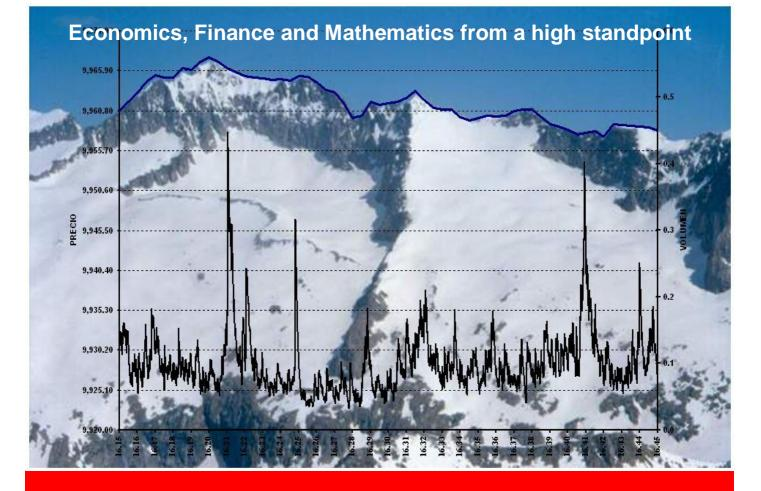


Documentos de Trabajo Departamento de Análisis Económico y Finanzas Department of Economics and Finance **Working Papers**



Cost-Effectiveness of Primary Abdominal Wall Hernia Repair in a 364-bed Provincial Hospital of Spain

De Miguel Ibáñez, R. Nahban Al Saied, S. Alonso Vallejo, J. Rodríguez Canales, J.M. Blanco Prieto, C. Hospital Virgen de la Luz, Cuenca

Escribano Sotos, F. Universidad de Castilla-La Mancha

DT-DAEF 2010/1

© de los textos: sus autores.© de la edición: Departamento de Análisis Económico y Finanzas.

Autores:

De Miguel Ibáñez, R. Nahban Al Saied, S. Alonso Vallejo, J. Rodríguez Canales, J.M. Blanco Prieto, C. Escribano Sotos. F.

Edita:

Departamento de Análisis Económico y Finanzas de la UCLM Teléfono: 34 967 599 200. Extensión 2143 http://www.uclm.es/dep/daef/

Depósito Legal: AB-351-2009 ISSN: 1989-4856

TITLE

Cost-Effectiveness of Primary Abdominal Wall Hernia Repair in a 364bed Provincial Hospital of Spain

Title:

Cost-Effectiveness of Primary Abdominal Wall Hernia Repair in a 364-bed Provincial Hospital of Spain

Authors: DE MIGUEL IBAÑEZ, Ricardo*; NAHBAN AL SAIED, SA*; ALONSO VALLEJO, J*; RODRÍGUEZ CANALES, JM**; BLANCO PRIETO, C*; ESCRIBANO SOTOS, F*** *General and Digestive Surgery Department, Hospital Virgen de la Luz, Cuenca. ** Anesthesia Department, Hospital Virgen de la Luz, Cuenca. *** Prof. Financial Economy, School of Social Science, UCLM. Cuenca (Thesis Director)

Key words: Cost-effectiveness. Hernia. Local anesthesia and sedation. Spinal anesthesia. Regional anesthesia. General anesthesia.

Abstract: Primary abdominal hernia is a highly prevalent condition that weighs heavily on human and financial health-care resources (e.g., 1.12% of the total budget of Hospital Virgen de la Luz in 2008). Tension-free hernioplasty is the standard repair procedure, but the anesthetic technique varies, including local anesthesia with sedation (Lsed), regional (Reg), and general (Gen) anesthesia. As the cost-outcome relation of different anesthetic options has never been rigorously examined in our health district, we proposed to identify the most cost-effective anesthetic technique out of three options for primary abdominal hernia repair in terms of clinical outcome and health-care economics. The study sample of 400 patients with primary abdominal hernia in 2008 underwent tension-free hernioplasty using one of three anesthetic techniques: 74 Lsed, 283 Reg, and 43 Gen. The comparability of outcomes was ensured by dividing the sample into homogeneous groups according to the American Society of Anesthesiologists Physical Status classification (ASA 1 and 2) and adjusting for technical complexity, risk factors, and anatomic location. The clinical outcome of hernioplasty with Lsed was significantly better in terms of shorter hospital stay, lower early and intermediate-term complication rate, and shorter time to recovery after discharge. The short-term recurrence rate did not differ between groups. The mean cost per hernioplasty procedure was €3,270.37 (Lsed), €4,740.37 (Reg), and €7,318.44 (Gen). The cost-effectiveness and incremental cost per patient showed the advantage of hernioplasty with Lsed vs. Reg (€794.59) and Lsed vs. Gen (€704.01), respectively.

1. Introduction

The aim of cost-effectiveness studies is to satisfy the social need to maximize quality of life using the resources allocated. Effective health policies are needed to improve quality of life and the ultimate objective is to propose cost-effective clinical decisions that optimize the efficient use of public resources. As resources are scarce and rarely enough to satisfy the real health needs and expectations of the community, the best possible results in terms of efficiency and perceived quality must be achieved.

Primary abdominal wall hernia, particularly of the inguinofemoral region, is one of the most prevalent surgical pathologies in the health district of a level II provincial hospital in the Community of Castile-La Mancha (Spain). Primary abdominal wall hernia is responsible for numerous cases on surgical waiting lists and originates many lost workdays among patients of active working age. The annual cost of care for hernial pathology places a heavy burden on public hospital budgets (hernia care consumes 1.12% of the annual budget of Hospital Virgen de la Luz of Cuenca, Castile-La Mancha, Spain). The conjunction of health-care needs and budget constraints has resulted in the design of more efficient and safer methods for providing health services for patients [1-3], with the primary objective of reducing the cost of inefficiency [4] and improving quality of life by reducing postoperative recovery time [5,6], recurrence rates [7,8], and delay in receiving care and resuming work and daily activities [9,7]. In this context, the present study was designed to compare differences in the cost of care for inguinal hernia using a combination of different low-invasive surgical techniques and anesthetic techniques. Objective health results were evaluated in relation to fewer complications, lower recurrence rates, and minimization of the need for postoperative informal care [8,10-13].

The primary objective of this study was to select the most efficient technique for providing the best equivalent outcome using the same amount of resources. The ultimate aim was to improve access to care for the population segment susceptible to receiving local and more personalized care using available resources.

Complementary objectives were:

- Comparison of cost margins for performing complication-free procedures using different anesthetic and surgical techniques.
- Determination of individual costs in relation to hospital structure, the care process, and patient demographic factors.

The final outcome of the study will help clinicians to select the most efficient method for primary abdominal hernia repair based on scientific evidence obtained in our activity setting and will help managers identify the most efficient methods in terms of the cost-effectiveness of health outcomes.

2. Material and Methods

2.1. Study Design, Patients and Data Compilation

The study was designed as an observational, cross-sectional, descriptive cohort study with a prospective longitudinal projection for the evaluation of intermediate-term complications. Follow-up was conducted by visits scheduled one week and two months after surgery.

A dual study of the results was made: 1) A clinical study of short-term recurrence rates, early complications in relation to the surgical and anesthetic techniques, duration of hospitalization, informal care needs after discharge, and time to recovery of daily activity. 2) A cost-effectiveness study of the study groups using direct and indirect costs. Costs were estimated in accordance with international guides [14,15].

A comparative study was made of 400 patients who underwent hernioplasty for primary abdominal wall hernia in the General Surgery Department of Hospital Virgen de la Luz, Cuenca between January and December 2008, inclusively. The patients had been diagnosed of primary abdominal wall hernia in different locations: inguinofemoral, umbilical, epigastric, and Spiegel. Less frequent anatomic locations were excluded.

All patients included in the study underwent either elective or emergency open tension-free hernioplasty, generally using polypropylene mesh attached to tissue with simple interrupted stitches of polypropylene 2/0 suture. The technique varied with hernia location and caliber, and the tension of adjacent tissues. The Lichtenstein, or Rutkow-Robbins, technique was used in femoro-inguinal hernias and subaponeurotic hernioplasty in the rest. Primary closure of the hernia by direct fascial suture was used in some cases in which there was no separation tension on the adjacent tissues. The technical complexity was similar in all cases.

The patients were divided into three groups depending on the anesthetic technique: general anesthesia, spinal anesthesia with anesthetic monitoring, and local anesthesia with superficial sedation. The choice of anesthetic method depended mainly on presurgery anesthetic risk factors and on the patient's own choice.

All patients admitted and treated for primary abdominal hernia in the period from January to December 2008 were included. Patients with abdominal hernia of incisional or traumatic origin, eventration, or non-abdominal hernias were excluded from the study.

We selected 400 cases by reviewing the medical records. Data on the following study variables were compiled: age, gender, date of admission and discharge, presurgery risk factors (ASA [American Society of Anesthesiologists Physical Status] anesthetic risk criterion), duration of symptoms in months, type of elective or emergency surgery, type of hernia, surgical technique, anesthetic technique, duration of hospital stay, postoperative complications (urine retention, infection, bruising, postepidural puncture headache, treatment with platelet aggregation inhibitors or dicumarol agents, general complications), result of outpatient review, recurrence, hospital readmission, reason for readmission, treatment, and duration of the readmission hospital stay.

The study was conducted with homogeneous cases to ensure the comparability of the results by adjusting for previous risk factors (ASA 1 and 2), which left 283 cases (out of the original 400 cases) of similar technical complexity, standardized anatomic location, and surgical technique.

The data were compiled in an Access database and exported to the SPSS version 15.0 program in Spanish for the respective statistical analysis. Since the variables were predominantly qualitative, we used the contingency table model and analysis based on Chi square and its related statistics.

2.2. Calculation of Costs

The economic study was based on the cost of complete care for each case, including direct costs for personnel, drugs, material and hospitalization, and indirect costs, such as structural costs, the patient's and relatives' travel expenses, income lost by the patient and relatives, and informal at-home care after discharge. Intangible costs for diminished quality of life were not taken into account because they were assumed to be minimal. The costs of substituting the patient during temporary sick leave were not considered (TSL).

Real costs, extracted by analyzing the Analytical Accounting of Hospital Virgen de la Luz, of the direct costs of personnel, pharmaceuticals, and supplies were used, as well as the real indirect costs of hospitalization in the general surgery ward, operating room, and surgical day hospital. The materials, instruments, and services used were listed by the surgical team of the Outpatient and Short Stay Major Surgery units of the General Surgery Department of Virgen de la Luz Hospital, Cuenca.

The travel expenses of the patient and relatives were calculated using the official rates for travel by civil servants of the Regional Executive of Castile-La Mancha. Travel expenses were adjusted for the distance isochrone between the patient's home and the hospital by highway and the time required to travel between population centers in the health district of Cuenca province. Travel time also was divided into 4 categories ranging from < 30 min to > 90 min (Fig. 1).

Loss of income by the patient during sick leave was calculated using data of the National Institute of Statistics (INE) on salaries (monthly average salary) for the autonomous community of Castile-La Mancha in 2006. Figures were corrected for 2008 by adjusting for the inflation between 2006 and 2008 according to INE statistics for Cuenca.

Finally, we calculated the costs of informal at-home care provided to the convalescent patient during the mean number of days and hours required until recovery of full independence. A personalized survey was made of a sample (n = 80) of patients during an outpatient review visit. Information was compiled on the number of hours a day and number of days during which the patient required assistance from a family member to perform personal tasks, and the person or persons who provided care. The cost of care was calculated using the caregiver's daily wage or the proportional value of the minimum wage in 2008.

The following parameters of the procedures were considered for the comparative econometric study: mean cost of procedure per unilateral or bilateral process, mean cost-effectiveness per day of hospital stay, incremental cost per new patient cared for obtained by comparing the three anesthetic procedures, incremental cost-effectiveness per stay for each unilateral or bilateral procedure, and NNT (number of cases needed to treat to achieve an additional unit of response) to obtain one new case not requiring hospital admission, for each procedure.

A similar study was made of post-discharge complications with admission or without admission; incremental cost per new patient treated comparing the three anesthetic procedures; incremental cost-effectiveness per stay for each procedure, and NNT to achieve one new case free of post-discharge complications per procedure.

The cost-effectiveness ratio was based on days of hospitalization spared with each technique. The incremental cost was the cost of achieving one more complication-free procedure using each anesthetic technique.

3. Results

The 400 cases studied were distributed by gender and physical status: 133 ASA 1 (24 women and 109 men), 149 ASA 2 (37 women and 112 men), 88 ASA 3 (16 women and 72 men), and 29 ASA 4 (8 women and 21 men). These two variables were independent and unrelated with each other according to Chi square analysis (p .049) (Table 1).

Patients were distributed by isochrones of distance from home to the hospital center: Isochrone 1: 146 cases (36.5%), Isochrone 2: 174 cases (43.5%), Isochrone 3: 78 cases (19.5%), and Isochrone 4: 2 cases (5%) (Fig. 1).

The type of anesthesia practiced according to physical status (ASA) was general anesthesia in 43 cases, local anesthesia and sedation in 74, and spinal anesthesia in 283. Statistical analysis of the two variables (Pearson's Chi square, p .000) ruled out the independence hypothesis and confirmed the relation between them (Table 2)

The relation between type of anesthesia and procedures not requiring a hospital stay or the duration of the hospital stay was: procedure performed without a hospital stay in 63 cases (60 local + sedation, 1 general and 2 regional), with a 1-day hospital stay in 145 (9 local + sedation, 4 general, and 132 regional), a 2-day stay in 63 (4 local + sedation, 10 general, and 49 regional), and a hospital stay of 3 or more days in 129 (1 local + sedation , 28 general, and 100 regional) (Fig. 2). The relation between the type of hernia and duration of the hospital stay was similar (Fig. 3).

Complications that occurred during the hospital stay included 10 cases of acute urinary retention (2 general and 8 regional anesthesia), 12 subcutaneous superficial surgical wound infections (3 general and 9 regional), 29 hematomas (2 local + sedation, 3 general, and 24 regional), 3 episodes of transitory headache after spinal anesthesia, and 12 general complications, including agitation, disorientation, fever, arterial hypertension, acute kidney failure, intestinal occlusion, cardiac fibrillation, shock, and adynamic ileus (3 general and 9 regional anesthesia).

After hospital discharge, complications required a visit to the doctor and/or outpatient nursing in 23 cases: 2 received local anesthesia + sedation, 2 general anesthesia, and 19 regional. The most frequent complications were 10 wound infections, 9 hematomas, 1 local pain, 2 lymphatic secretion, and 1 local swelling.

Readmission was required in 4 cases for surgical wound infection, 1 with general anesthesia and 3 with regional anesthesia. All were treated by local cure.

In the economic study, the total cost of each type of anesthesia was referred to surgical procedures on unilateral hernia and bilateral hernia (Fig. 4). The total cost per procedure and total cost per condition were estimated considering the mean cost of patients from isochrone 2 treated surgically with one of the three anesthetic procedures. Isochrone 2 was the most frequent isochrone of the study and equivalent to the mean cost in the four isochrones studied. The total cost of the procedure without a hospital stay was €196,222.59 for 60 cases of local anesthesia and sedation, €9,480.55 €for 2 cases of regional anesthesia, and 7,318.44 €for one patient who underwent surgery with general anesthesia. Among the patients who stayed in the hospital, the largest total cost was €1,137,690.60 for 240 cases of regional anesthesia.

The mean cost per unilateral procedure on a patient from isochrone 2 was: $\notin 3,270.38$ with local anesthesia + sedation, $\notin 4,740.38$ with regional anesthesia, and $\notin 7,318.44$ with general anesthesia (Table 3).

The mean cost-effectiveness per hospital day was: $\notin 2,795.19$ for local anesthesia + sedation, $\notin 1,569.66$ for regional anesthesia, and $\notin 1,057.57$ for general anesthesia (Table 4).

The incremental cost per patient was: general anesthesia versus local anesthesia + sedation, \notin 4,048.07; regional anesthesia versus local anesthesia + sedation, \notin 1,470.00; and general anesthesia versus regional anesthesia, \notin 2,758.07 (Table 5).

The incremental cost-effectiveness was: general anesthesia versus local anesthesia + sedation, \notin 704.01; regional anesthesia versus local anesthesia + sedation, \notin 794.59; and general anesthesia versus regional anesthesia, \notin 661.04 (Table 5).

In the case of bilateral hernias, the incremental cost-effectiveness was general anesthesia versus local anesthesia + sedation, $\in 657.15$; regional anesthesia versus local anesthesia + sedation, $\notin 648.65$; and general anesthesia versus regional anesthesia, $\notin 661.04$.

The NNT for each procedure, or probability of performing the procedure without having to hospitalize one more patient, was:

NNT (local + sedation) = 1/81.8 – 18.91 = 0.0159; NNT = 1.59% NNT (regional)* = 1/0.7 – 99.29 = -0.01014; NNT* = -1.01% NNT (general)* = 2.32/97.67 – 99.29 = -0.01048; NNT* = -1.05% (* number needed to treat for one more patient to require hospitalization)

Post-discharge complications were divided into complications that required readmission for treatment and complications treated on an outpatient basis.

The isochrone 2 cases yielded the following results:

mean cost of post-discharge outpatient treatment \notin 321.30 for local anesthesia + sedation, \notin 1,367.95 for regional anesthesia, and \notin 776.51 for general anesthesia;

mean cost of post-discharge hospital treatment $\notin 0$ for local anesthesia + sedation (no case), $\notin 4,975.73$ for regional anesthesia (3 cases), and $\notin 15,089.19$ for general anesthesia (1 case).

Incremental costs per patient: general versus regional anesthesia and general versus local anesthesia + sedation were nonevaluable because none of the patients who

underwent hernioplasty with local anesthesia + sedation required post-discharge treatment. General anesthesia versus regional anesthesia was $\in 10,133.46$.

Incremental cost-effectiveness: general anesthesia versus regional anesthesia, €5,066.73.

The NNT for each procedure was calculated to assess the probability of avoiding post-discharge complications in one more patient:

NNT (local+sedation) = 1/(98.64 - 1.35) = 1.027; NNT = 1.03%NNT (regional) = 1/(96.11 - 3.88) = 0.01084; NNT = 1.08%NNT (general) = 1/(95.35 - 4.65) = 0.01107; NNT = 1.11%

4. Discussion

In the present context of Spanish health care, universal, public, high-quality care is a permanent goal and mainstay of the welfare state. However, if government budgets are to continue to meet the demands of universal health care, we must seriously evaluate the real needs of the population and work to improve the efficiency of the daily economic decisions made in the health-care setting [7,8,11,12,16]. The sustainability of the system and its capacity to provide satisfactory health-care solutions depends on the efficient use of available resources.

In the general surgery setting, primary abdominal wall hernia is common and consumes a large amount of resources. Moreover, unlike other conditions, it shows no sign of diminishing as overall health status improves. Consequently, it is important to find a way to efficiently treat this pathology. Controversies still exist regarding the most suitable surgical techniques for hernia repair [7,17], but consensus is growing that tension-free techniques yield better results [18-20]. With small variations, tension-free techniques produce major improvement, reducing recurrence rates and early complications, and enhancing quality of life by reducing the time to resumption of daily and work activities.

The same cannot be said of anesthetic techniques. A variety of procedures are used, including local anesthesia with superficial sedation, spinal anesthesia with monitoring, and general anesthesia with a laryngeal mask or intubation [21-26]. Generally speaking, there is no objective reason for choosing one anesthetic technique over another, particularly in the most frequent and lowest risk cases. Selection of the anesthetic technique depends more on the physician's usual practice than on the patient's needs; the selection does not substantially modify outcome, but may be related to the cost of the process and, especially, differences in intermediate clinical consequences, including minor complications and avoidable delays in the resolution of the case.

The study reported here aimed to identify the consequences of the use of different anesthetic techniques, calculate the total cost of the procedure by type of anesthesia, and assess the differences in cost-effectiveness relative to factors such as distance from the patient's home to the reference hospital, or differences between cases with differences in preoperative comorbidity and risk factors in our setting in the surgical activity year 2008 [27]. The results confirmed the experience of other authors [28,29], showing that the surgical technique that best resolves the problem of primary abdominal wall hernia is tension-free repair reinforced with an inert prosthetic material according to the Lichtenstein technique, currently considered the "gold standard" of hernia surgery. The results of the study confirmed the safety of the repair; no case of short-term recurrence occurred and there were few complications during the hospital stay or post-discharge.

In our study group of 282 patients who were either healthy or had mild systemic disease (ASA 1 and ASA 2 physical status), patients undergoing hernioplasty with a local anesthetic technique and sedation required less hospitalization than patients treated with regional anesthesia or general anesthesia (Graphs 2 and 3).

The complications observed during admission and post-discharge were mild to moderate in most cases [30,31], but required either prolongation of the hospital stay or longer outpatient treatment. In some cases patients had to be readmitted. Complications and readmission were significantly more frequent in patients treated with regional anesthesia.

The time to recovery in terms of the resumption of daily activities was short, particularly in patients who underwent surgery with less invasive surgical and anesthetic techniques. The mean time to recovery, counting from hospital discharge, was 2.4 days for patients treated with local anesthesia + sedation and outpatient surgery and 3.73 days for patients who received regional anesthesia and had a short hospital stay (less than 72 h) [6,32,33]. Informal care generally was provided by the immediate family, usually caregivers (mother, wife, sisters). Patients who received regional anesthesia and were hospitalized required more care, a mean of 2.5 h per patient (37 min/patient and day) in absolute figures. In contrast, patients who received local anesthesia and were not hospitalized required 47 min (19.5 min/patient and day).

The time to occupational recovery was not a good indicator of recovery in our experience, in contrast with reports by other authors [33,34]. Generally speaking, patients had at least one month of sick leave, regardless of their personal recovery status, because this is the usual practice in primary care for patients requesting sick leave for surgery.

The comparative economic study yielded clear results on the cost effectiveness of different anesthetic techniques. Comparison of the total budget invested in each technique showed that the technique most often used was regional anesthesia, followed by local anesthesia + sedation and general anesthesia. This confirms the findings of

other authors [35] and can generally be attributed to the technical ease of operating without having to be concerned about applying a local anesthetic to the surgical field.

The mean cost per procedure with local anesthesia + sedation was lower than with regional or general anesthesia, mainly due to eliminating the expense of a hospital stay as the procedure produced fewer complications during admission and post-discharge. In contrast, the cost per day of stay was lower in patients who underwent general and regional anesthesia, due to the larger number of hospital days.

The incremental cost per patient and the incremental cost-effectiveness in the comparison of techniques showed an advantage for local anesthesia + sedation compared to regional anesthesia and general anesthesia due to a lower cost of care, fewer complications, and shorter hospital stays.

The cost of complications during the hospital stay and after discharge demonstrated that the complications were related to regional and general anesthesia. None of the cases was attributable to local anesthesia + sedation, so cost effectiveness was compared only between regional and general anesthesia, which showed an advantage of regional anesthesia over general anesthesia.

Finally, the NNT indicator (number of cases needed to treat to obtain a certain result) showed a clear advantage for local anesthesia + sedation over regional and general anesthesia in terms of the percentage of new cases in which each technique has to be applied to avoid a hospital stay. NNT to avoid complications in one more case was similar for the three procedures, confirming the infrequency of complications with all three anesthetic techniques in patients with favorable physical status.

In conclusion, the use of local anesthesia and sedation during hernioplasty for primary abdominal wall hernias in different anatomic locations was more effective clinically, required less hospitalization, and had fewer complications and a shorter time to recovery and resumption of daily life activities. Local anesthesia + sedation also was the most cost-effective technique of those habitually used in clinical practice and is recommended as the anesthetic technique of choice for tension-free surgical repair of primary abdominal wall hernia.

5. References

- 1. Gianetta, E., Cuneo, S., Vitale, B., et al.: Surgical treatment of inguinal hernia using a "tension-free" technique and local anesthesia. Initial experience. Minerva Chir. 51 (6), 405-412 (1996)
- 2. Lerut, J.P., Luder, P.J.: Treatment of hernias via a classical incision and under local anaesthesia. Ann. Chirurg. 50 (9), 747-754 (1996)
- 3. Amid, P.K., Shulman, A.G., Lichtenstein, I.L.: Lichtenstein's tension-free operation for inguinal hernia using local anesthesia. J. Chir. 132 (2), 61-66 (1995)
- Schmitz, R., Shah, S., Treckmann, J., et al.: Extraperitoneal tension-free inguinal hernia repair under local anesthesia: A contribution to efficiency and economy. Proceedings of the 114th Congress of the Deutsche-Gesellschaft-fur-Chirurgie on Efficiency and Economics of Clinical Care and Research in Surgery, Apr. 1997, Munich. Germany: Efficiency and Economics of Clinical Care and Research in Surgery. pp. 1135-1138 (1997)
- 5. Moiniche, S., Hesselfeldt, P., Bardram, L., et al.: Pain and convalescence after ambulatory inguinal herniotomy during local anesthesia. Ugeskr. Laeger. 157 (4), 424-428 (1995)
- Bellis, C.J.: Immediate return to unrestricted work after inguinal herniorraphy. Personal experiences with 27,267 cases, local anesthesia, and mesh. Int. Surg. 77 (3), 167-169 (1992)
- Porrero Carro J.L., Sanchez-Cabezudo Díaz-Guerra C.: Evidencias científicas en el tratamiento de la hernia inguinal. Revisiones de conjunto. Cir. Esp. 72 (3), 157-159 (2002)
- 8. Liem, M.S.L., Halsema, J.A.M., VanderGraaf Y., et al.: Cost effectiveness of extraperitoneal laparoscopic inguinal repair. A randomized comparison with conventional herniorraphy. Ann. Surg. 226 (6), 675-676 (1997)
- Rodríguez Cuellar, E., Villeta, R., Alcalde, J., Landa, J.I., Porrero, J.L., Gómez, M., Jaurrieta, E.: Proyecto Nacional para la Gestión Clínica de procesos asistenciales. Tratamiento quirúrgico de la hernia inguinal. Cir. Esp. 77 (4), 194-202 (2005)
- 10. Song, D.J.: Recovery profiles and costs of anaesthesia for outpatient unilateral inguinal herniorraphy. Anesth. Analg. 91, 876-890 (2000)
- 11. Nordin, P., Zetterstrom, H., Carlsson P., et al.: Cost Effectiveness analysis of local, regional and general anesthesia for inguinal hernia repair using data from randomized clinical trial. Brit. J. Surg. 94 (4), 500-505 (2007)
- 12. Vale, L., Grant, A., McCormack K., et al.: Cost effectiveness analysis of alternative methods of surgical repair of inguinal hernia. Int. J. Technol. Assess. Health Care. 20 (2), 192-200 (2007)

- Song, D., Greilich, N., White, P., Watcha, M., Tongier, K.: Recovery profiles and costs of anesthesia for outpatient unilateral inguinal herniorraphy. Ambul. Anesth. 91 (4), 876-881 (2000)
- Murray, C., Evans, D.B., Acharya, A., Baltussen, R.: Development of WHO Guidelines on Generalized Cost – Effectiveness Analysis. Health Econ. 9, 235-251 (2000)
- Tan-Torres Edejer, T., Baltussen, T., Adam, T., Hutubessy, R., Acharya, D.B., Evans, D.B., Murray, C.J.L.: WHO Guide to Cost Effectiveness Analysis. World Health Organisation, Geneva, WHO Library Cataloguing-in-publication Data. (2003)
- O'Dwyer, P., Serpell, M., Millar, K., Paterson, C., Young, D.: Local or general anesthesia for open hernia repair: A randomized trial. Ann. Surg. 237 (4), 574-579 (2003)
- 17. Rutkow, I., Robbins, A.: Classification systems and groin hernias. Surg. Clin. N. Am. 78 (6), 1117-1127 (1998)
- Luijendijk, R.W., Hop, W.C.J., Van den Tol, P., et al.: A comparison of suture repair with mesh repair for incisional hernia.: N. Engl. J. Med. 343 (6), 392-398 (2000)
- 19. Spallitta, S.I., Termine, G., Zappulla, A., et al.:Tension-free hernioplasty in the treatment of inguinal hernia in the adult: our experience with local anesthesia and a review of the literature: Minerva Chir. 54 (9), 573-589 (1999)
- Plisko, R., Metz L., Dzieviatka, M.: Cost effectiveness comparison of tension free mesh repair vs. tension suture methods of inguinal hernia in Slovakia. Hungary. Poland. Value in Health. 11 (3), A243-A244 (2008)
- 21. O'Dwyer, P.J., Serpell, M.G., Millar, K., et al.: Local or general anesthesia for open hernia repair: A randomized trial. Ann. Surg. 237 (4), 574-579 (2003)
- 22. Gonullu, N.N., Cubukcu, A., Alponat, A.: Comparison of local and general anesthesia in tension-free (Lichtenstein) hernioplasty: a prospective randomized trial. Hernia. 6 (1), 29-32 (2002)
- 23. Kehlet, H., White, P.F.: Optimizing anesthesia for inguinal herniorrhaphy: general, regional, or local anesthesia? Anesth. Analg. 93 (6), 1367-1369 (2001)
- 24. Ryan, J.A., Adye, B.A., Jolly, P.C-, et al.: Outpatient inguinal herniorraphy with both regional and local anesthesia. Am. J. Surg. 148 (3), 313-316 (1984)
- Makuria, T., Alexander Williams, J., Keighley, M.R.B.: Comparison between general and local anesthesia for repair of groin hernias. Ann. R. Coll. Surg. Engl. 61 (4), 291-294 (1979)
- Job, C.A., Fernandez, M.A., Dorph, D.J, et al.: Inguinal hernia repair comparison of local, epidural, and general anesthesia. N. Y. J. Med. 79 (11), 1730-1733 (1979)

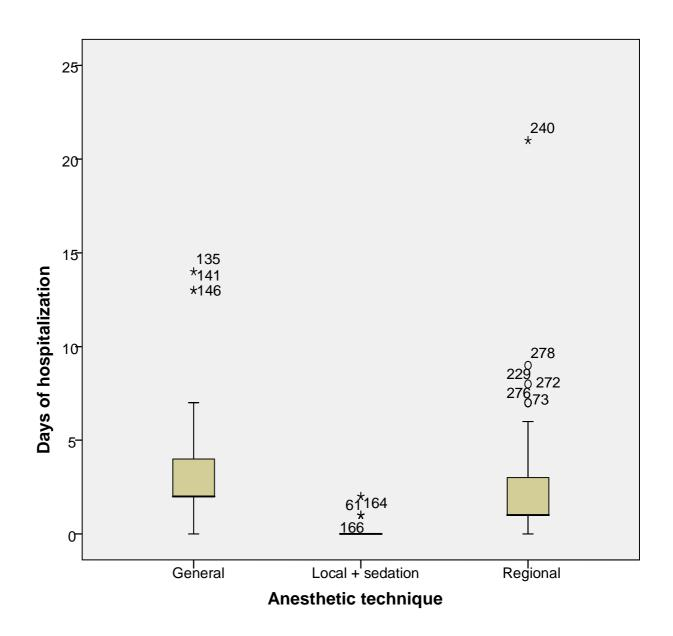
- Peña, C., Pujol, M., Pallarés, R., Corbella, X., Vidal, T., Tortras, N., Ariza, J., Gudiol, F.: Estimación del coste atribuible a la infección nosocomial. Prolongación de la estancia y cálculo de costes alternativos. Med. Clin. (Barc.) 106, 441-444 (1996)
- Duménigo Arias, O., de Armas Pérez, B., Martínez Ferrá, G., Gil Hernández, A.: Hernioplastia inguinal de Lichtenstein: la mejor opción. Revist. Cuba. Cir. 46 (1), 1-10 (2007)
- Elizalde di Martino, A., Chapa Azuela, O., Garza Flores, J.H., et al.: Plastia inguinal. Comparación entre técnicas sin tensión y con tensión. Estudio prospectivo y aleatorizado en el Hospital General de México. An. Médicos, 48 (4), 204-209 (2003)
- Jensen, P., Mikkelsen, T., Kehlet, H.: Postherniorrhaphy urinary retention effect of local, regional, and general anesthesia: a review . Reg. Anesth. Pain Med. 27 (6), 612-617 (2002)
- 31. Leaverton, G.H., Garnjobst, W.: Comparison of morbidity after spinal and local anaesthesia in inguinal hernia repair. Am. Surg. 38 (11), 591-593 (1972)
- 32. Bellis, C.J.: 16,069 inguinal herniorraphies using local anesthesia with one day hospitalization and unrestricted activity. Int. Surg. 60 (1), 37-39 (1975)
- Bellis, C.J.: Immediate unrestricted activity after operation. With particular reference to 11,272 inguinal herniorraphies using local anesthesia. Int. Surg. 55 (4), 256-264 (1971)
- 33. Bagnoud, F., Pelloni, A: Inguinal hernia in adults: surgery under local anesthesia Med Suisse Romande.113 (12), 977-80(1993)
- 34. Bellis, CJ: Immediate return to unrestricted work after inguinal herniorraphypersonal experiences with 27,267 cases. International Surgery. 77(3),167-169 (1992)
- 35. Moiniche, S; Hesselfeldt, P; Bardram, L, et al. Pain and convalescence after ambulatory inguinal herniotomy during local anesthesia . Ugeskr Laeger . 157(4),424-8. (1995)

FIGURES

Figure 1. Isochrones of Cuenca province (distance between patient's home and Virgen de la Luz Hospital)



Figure 2. Box diagram of the number of days of hospitalization required for hernioplasty with different types of anesthesia



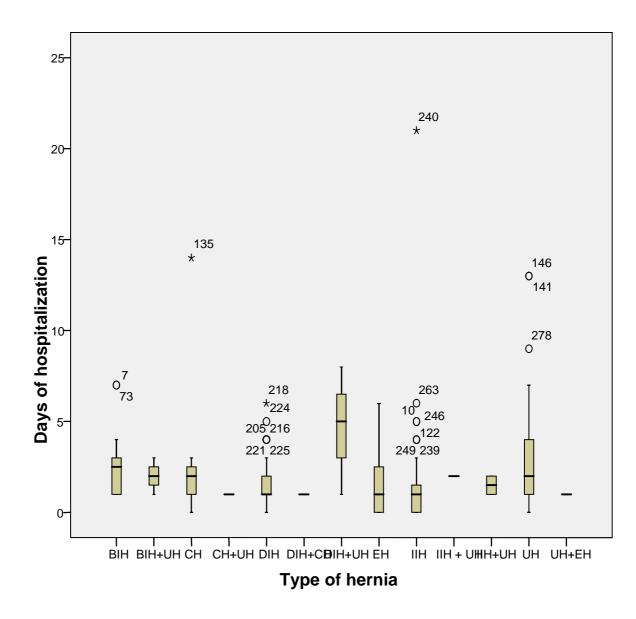
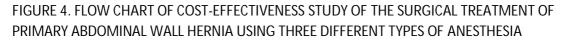
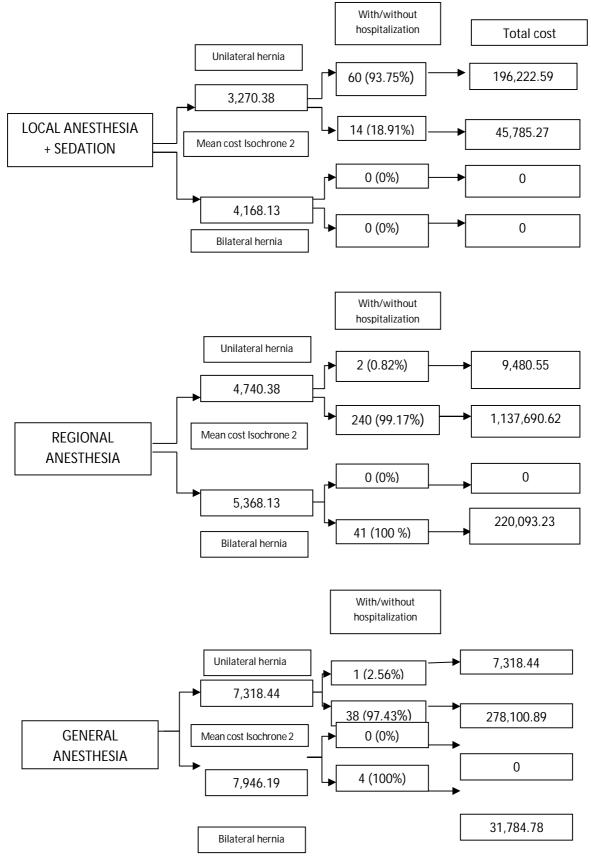


Figure 3. Box diagram of the number of days of hospitalization required for hernioplasty on different types of hernia

BIH: bilateral inguinal hernia. UH. umbilical hernia. CH: femoral hernia. DIH: direct inguinal hernia. IIH: indirect inguinal hernia. EH: epigastric hernia.





TABLES

Cont	ingeı	ncy	Table: Gl	ENDER ×	ASA Phy	sical Statu	S
		Physical Status				Total	
			ASA 1	ASA 2	ASA 3	ASA 4	0
GENDER	W	0	24	37	16	8	85
	M	1	109	112	72	21	315
Total			133	149	88	29	400
Pearson's C	L Chi-so	qua	re (p 0.00	0)	1	1	

 Table 1 Relation between gender and ASA physical status (anesthetic risk)

Prepared by authors.

Contingency Table: Type of Anesthesia × Physical Status							
		Anesthetic Risk			Total		
		0	Low risk	Medium risk	High risk	Very high risk	0
Type of	General	1	15	12	9	6	43
anesthesia	Local + sedation	0	47	23	3	1	74
	Regional	0	71	114	76	22	283
Total		1	133	149	88	29	400
Pearson's C	Chi-square	(p 0.0	000)				•

Table 2. Relation between ASA physical status (anesthetic risk) and anesthetic technique

Prepared by authors.

Table 3. Mean cost per patient (€) of hernioplasty (including procedure, anesthesia
and other direct costs and indirect costs)

	Local + sedation		Regional		General	
	(74 cases)		(283 cases)		(43 cases)	
By distance	Mean cost	Mean	Mean cost	Mean	Mean cost	Mean
-	hernia	hospital	hernia	hospital	hernia	hospital
		stay		stay		stay
Isochrone 1	3,180.38	1.17	4,650.38	3.02	7,228.44	6.92
Isochrone 2	3,270.38		4,740.38		7,318.44	
Isochrone 3	3,360.38		4,830.38		7,408.44	
Isochrone 4	3,450.38		4,920.38		7,498.44	

By distance	Local +	Regional	General
	sedation		
Isochrone 1	2,718.27	1,539.86	1,044.57
Isochrone 2	2,795.19	1,569.66	1,057.58
Isochrone 3	2,872.12	1,599.46	1,070.58
Isochrone 4	2,949.04	1,629.26	1,083.59

Table 4. Mean cost-effectiveness per day of hospitalization (\bigcirc)

Г

Table 5. Incremental cost and incremental cost-effectiveness (€) of hernioplasty
performed using three different anesthetic techniques

	General	Regional	General	
	vs. Local + sedation	vs. Local + sedation	vs. Regional	
Incremental cost	4,048.07	1,470.00	2,578.07	
Incremental cost- effectiveness	704.01	794.60	661.04	